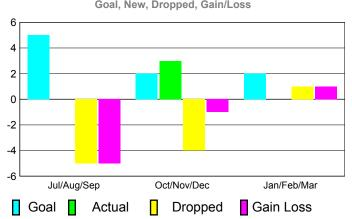
# 2010-2011 GMT Reports for District (or Undistricted) District 322 D



Month	New Club Goal		Actual Dropped <u>Clubs</u>	Gain/ Loss of <u>Clubs</u>	Gain/ Loss of <u>Clubs</u>
Jul/Aug/Sep	5	0	-5	-5	2
Oct/Nov/Dec	2	3	-4	-1	5
Jan/Feb/Mar	2	0	1	1	2
Totals	9	3	-8	-5	9

#### Club Results 2010-2011 Goal, New, Dropped, Gain/Loss



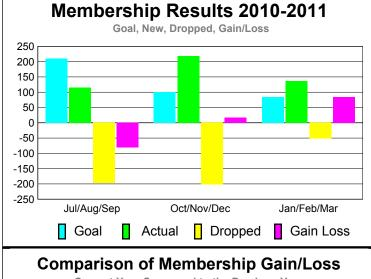
### Comparison of Club Gain/Loss **Current Year Compared to the Previous Year** 6 4 2 0 -2 -4 -6 Jul/Aug/Sep Oct/Nov/Dec Jan/Feb/Mar Current Year Previous Year

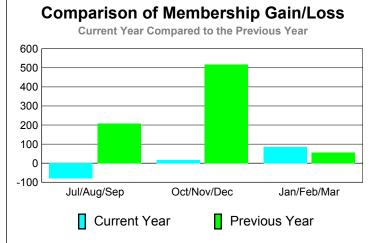
# YTD Status Quo Clubs 2010-2011

Status Quo Clubs Compared to Status Quo Members 6 4 2 0 -2 -4 -6 Jul/Aug/Sep Oct/Nov/Dec Jan/Feb/Mar Status Quo Clubs Total Status Quo Members

	— · · · · · · · · · · · · · · · · · · ·							
<u> MEMBERSHIP</u>								
	<u>N</u>	<b>Member</b>	<u>Membership</u>					
		201	2009-2010					
	Net	Actual	Actual	Gain/	Gain/			
	Memb	New	Dropped	Loss of	Loss of			
Month	<u>Goal</u>	<u>Memb</u>	Memb	<u>Memb</u>	<u>Memb</u>			
Jul/Aug/Sep	210	116	-197	-81	208			
Oct/Nov/Dec	100	219	-202	17	517			
Jan/Feb/Mar	85	136	-52	84	57			
Totals	395	471	-451	20	782			

GMT CA: 6





# Gender Comparison 2010-2011

